


COMPOUNDING USER INTEREST IN DIGITAL FINANCES

Philippines' Journey to be the Torchbearer for FinTech Apps in SEA



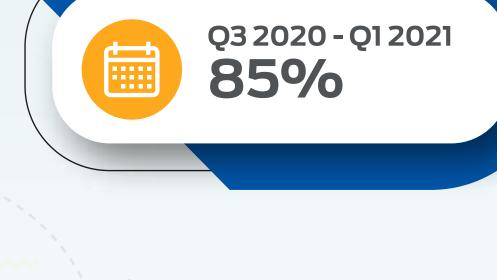
State of the FinTech Ecosystem at a Glance














Major Categories of FinTech Apps

- https://newsbytes.ph/2021/06/23/report-ph-sees-rise-finance-app-installations-demand-up-by-68/

https://backendnews.net/demand-for-fintech-apps-grew-in-ph-amid-the-pandemic-appsflyer/

Crypto Loans Currency **Traditional Financial** Banks Services










ios Android

Top FinTech Apps in Philippines by Installation



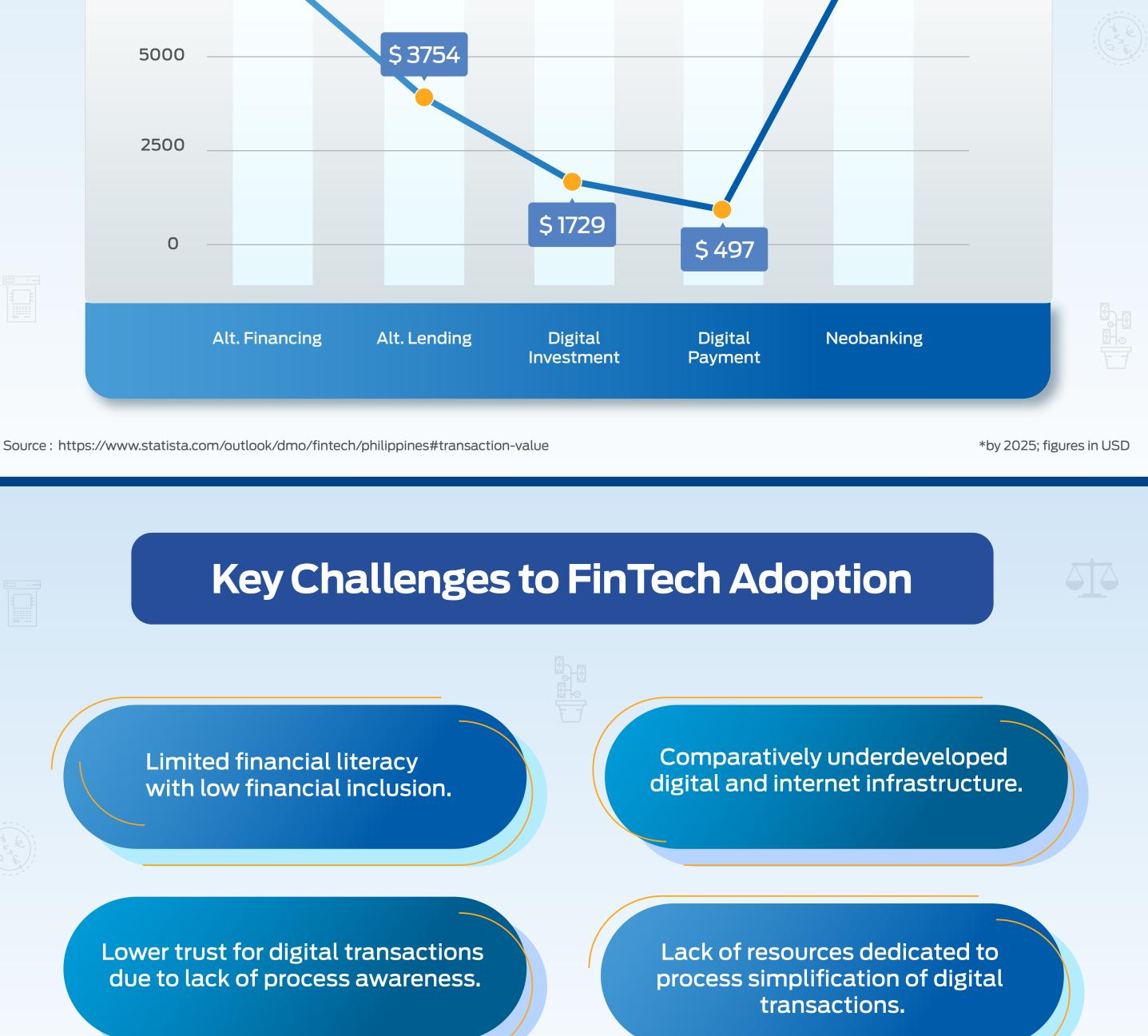
7500

1.20 Mn 1.03 Mn

2.87 Mn

Average Performance Metrics of Top FinTech Apps





The Silver Lining:

What is Driving User Acquisition for FinTech Apps in the Philippines?



A positive "Must Have" sentiment for FinTech



Higher demand for contactless and digital payments fuelled by a high mobile penetration of 74%.



A mobile-first finance

SMEs.

Sources: https://www.statista.com/statistics/625427/smartphone-user-penetration-in-philippines/ https://medium.com/the-looking-glass/fintech-opportunities-in-the-philippines-6a584ccf5211

Apps.